

| | Pronoun Order | Nominative Pronouns | Objective Pronouns |
|----------|------------------------|------------------------|-----------------------|
| Singular | 1 st person | | |
| | 2 nd person | | |
| | 3 rd person | | |
| Plural | 1 st person | | |
| | 2 nd person | | |
| | 3 rd person | | |
| Test | | will go. | Bob saw |

| Possessive Pronouns | Possessive Adjectives | Reflexive Pronouns |
|------------------------|--------------------------|--|
| | | |
| | | |
| | | |
| | | |
| | | |
| | | |
| The car is | That's toy. | <u>(subj)</u> saw <u>(reflex)</u> in the mirror. |



Indefinite Pronouns




| | | Nominative Pronouns | Objective Pronouns |
|----------|------------------------|------------------------|-----------------------|
| Singular | 1 st person | | me |
| | 2 nd person | you | you |
| | 3 rd person | he she it | him her it |
| Plural | 1 st person | we | us |
| | 2 nd person | you | you |
| | 3 rd person | they | them |
| Test | | will go. | Bob saw |

| Possessive Pronouns | Possessive Adjectives | Reflexive Pronouns |
|------------------------|--------------------------|--|
| mine | my | myself |
| yours | your | yourself |
| his hers | his her its | himself herself itself |
| ours | our | ourselves |
| yours | your | yourselves |
| theirs | their | themselves |
| The car is | That's toy. | <u>(subj)</u> saw <u>(reflex)</u> in the mirror. |

| this | what | each |
|-------|----------|------------|
| that | all | either |
| these | another | everybody |
| those | any | everyone |
| who | anybody | everything |
| whom | anyone | few |
| whose | anything | many |
| which | both | more |


| most | one | somebody |
|---------|---------|----------|
| neither | other | someone |
| nobody | several | such |
| none | some | |



Pronoun Match Game

Materials Needed: file folder, tape, glue, scissors, 7 sheets of cardstock (any color), printer

Print & Assembly Instructions: Print page 1 and 2 on cardstock paper. Print page 3 on the back side of page 2. Print pages 4-8 on cardstock paper. Paste page 1 onto left side of file folder. Tape page 2-3 inside file folder along one edge. Paste page 4 onto right side of file folder. Cut out all pronoun cards (pages 5-8). Cut out file folder game title and paste to outside of file folder.



To play: Student matches cards to the correct spot. After mastery, you may cover up the "Test" part of the table to pose a greater challenge.

